#### **COMPANY INFORMATION**

Last NTA (30-09-20) \$0.2662 Shares on issue 138,676,452 Total Net Assets \$36,913,185

Precision Opportunities Fund Ltd ("POF") is a boutique investment vehicle that identifies emerging opportunities and undervalued companies listed on the ASX and other recognised exchanges.

The investment focus of POF is predominantly in the small-mid cap sectors which are companies typically capitalised outside the ASX100. The Investment Manager may invest from time to time in unlisted opportunities that have a clear path to market or exit. Through its exposure to the Investment Manager's network and skill-set, POF intends to provide its Shareholders with access to opportunities not generally available to investors using traditional methods of equity investment.

For more information please refer to our website www.precisionfm.com.au

For further information:

### **Tony Kenny, Executive Director**

E: tkenny@precisionfm.com.au

Ph: 0407 192 758

#### **Tim Weir, Executive Director**

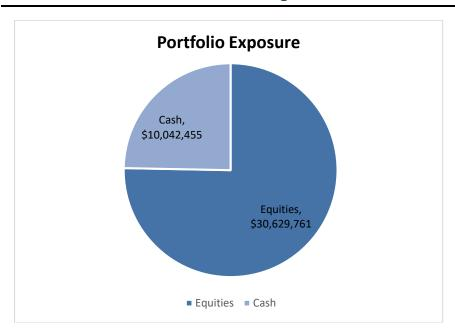
E: tweir@precisionfm.com.au

Ph: 0407 089 773

# **Net Tangible Assets**

	September 2020
NTA per share	\$0.2662

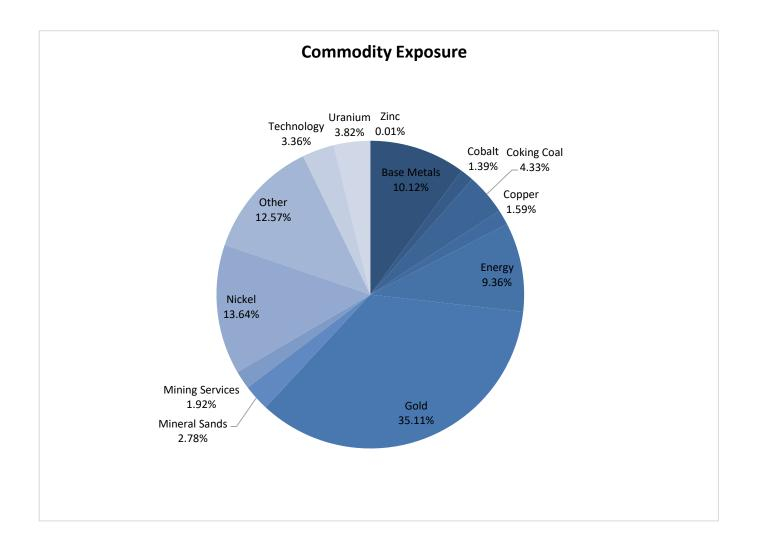
# **Portfolio Holdings**

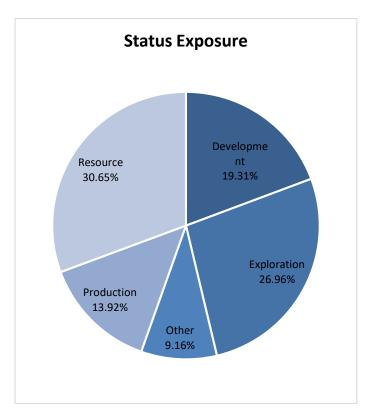


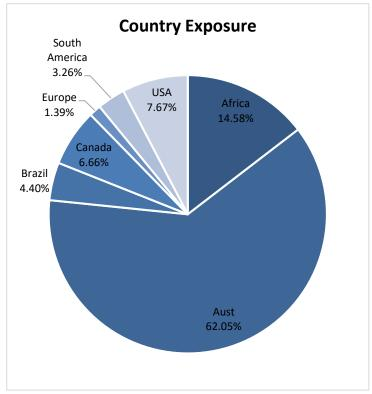
#### Portfolio holdings by top market value

ASSET	% PORTFOLIO
PYC THERAPEUTICS LIMITED FPO	6.90%
MINCOR RESOURCES NL FPO	5.42%
ORECORP LIMITED FPO	5.36%
CAPRICORN METALS LTD FPO	4.76%
CARNARVON PETROLEUM LIMITED FPO	3.63%
MATADOR MINING LIMITED FPO	3.56%
VENTUREX RESOURCES LIMITED FPO	3.32%
CENTAURUS METALS LIMITED FPO	3.31%
ATRUM COAL LIMITED FPO	3.26%
APOLLO CONSOLIDATED LIMITED FPO	3.10%
LOTUS RESOURCES LIMITED FPO	2.88%
SARACEN MINERAL HOLDINGS LIMITED FPO	2.54%
HISEIS PTY LTD	2.53%
ORION MINERALS LTD FPO	2.46%
SUNSTONE METALS LTD FPO	2.45%
KALBAR RESOURCES LTD	2.09%
CASH	24.69%
OTHER	17.74%
TOTAL	100.00%

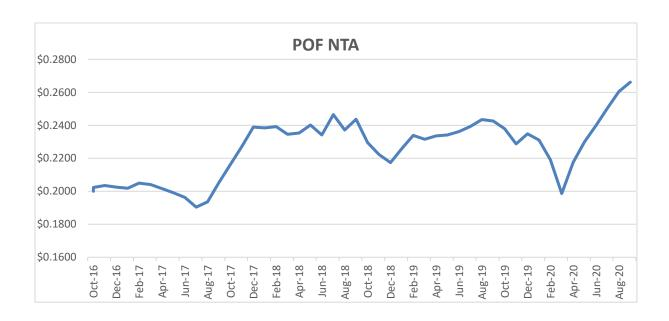
Based on Fund valuation as at 30<sup>th</sup> September 2020.







### **Portfolio Performance**



# **Allocation of Funds**

